

Technical Data Sheet

7343/Y5C2-AQTB/X/MS

Features

- Popular T-1 3/4 diameter package.
- Choice of various viewing angles.
- Available on tape and reel.
- Reliable and robust.
- The product itself will remain within RoHS compliant version.
- UV resistant epoxy

Descriptions

- The series is specially designed for applications requiring higher brightness.
- The LED lamps are available with different colors, intensities, epoxy colors, etc.
- Superior performance in outdoor environment

Applications

- Color Graphic Signs
- Message boards
- Variable message signs (VMS)
- Commercial outdoor advertising

Device Selection Guide

I ED D N.	C	Chip	L arra Calar	Stopper
LED Part No.	Chip Material	Emitted Color	Lens Color	
7343/Y5C2-AQTB/MS	AIC - L. D	D.:!!!! - :: 4 X/-!! - ::-	Water Class	No
7343/Y5C2-AQTB/P/MS	AlGaInP	Brilliant Yellow	Water Clear	Yes

Everlight Electronics Co., Ltd. http\\:www.everlight.com Rev 1 Page: 1 of 7

Device Number: DLE-738-114 Prepared date:09-09-2006 Prepared: Grace Shen



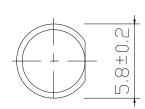


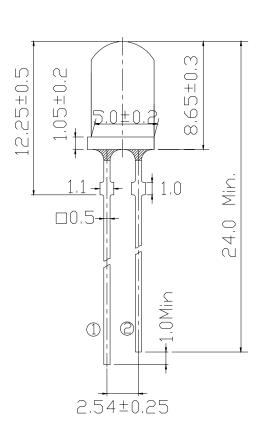
Technical Data Sheet

7343/Y5C2-AQTB/X/MS

Package Dimensions

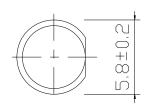
Stopper type

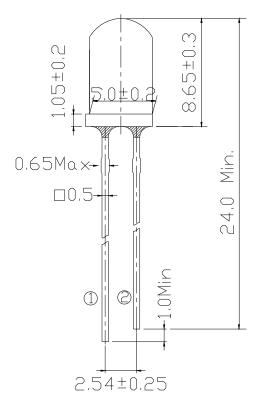






No Stopper type





① Anode② Cathode

Notes:

- All dimensions are in millimeters, tolerance is 0.25mm except being specified.
- Lead spacing is measured where the lead emerges from the package.
- Protruded resin under flange is 1.5mm Max LED.

Everlight Electronics Co., Ltd. Device Number: DLE-738-114 $http \verb|\|: www.everlight.com|$

Rev 1

Page: 2 of 7

Prepared date:09-09 -2006

Prepared: Grace Shen



Technical Data Sheet

7343/Y5C2-AQTB/X/MS

Absolute Maximum Ratings (Ta=25 $^{\circ}$ C)

Parameter	Symbol	Rating	Units
Forward Current	I_{F}	50	mA
Pulse Forward Current*1	I_{FP}	160	mA
Operating Temperature	T_{opr}	-40 ~ +85	$^{\circ}$ C
Storage Temperature	T_{stg}	-40 ~ +100	$^{\circ}\! \mathbb{C}$
Electrostatic Discharge	ESD	2K	V
Soldering Temperature*2	T_{sol}	260 ±5	$^{\circ}$ C
Power Dissipation	P_d	115	mW
Reverse Voltage	VR	5	V

Notes: *1: I_{FP} Conditions--Pulse Width \leq 10msec and Duty \leq 1/10.

Electro-Optical Characteristics (Ta=25°C)

Parameter	Symbol	Condition	Min.	Тур.	Max.	Units
Forward Voltage	V_{F}	I _F =20mA	1.8	2.2	2.6	V
Luminous Intensity	I_V	I _F =20mA	3600	5650	9000	mcd
Viewing Angle	2 0 1/2	I _F =20mA		25		deg
Peak Wavelength	λр	I _F =20mA		591		nm
Dominant Wavelength	λd	I _F =20mA	586	589	594	nm
Spectrum Radiation Bandwidth	Δλ	I _F =20mA		15		nm
Reverse Current	I_R	$V_R=5V$			10	μ A

Everlight Electronics Co., Ltd. http\\:www.everlight.com Rev 1 Page: 3 of 7

Device Number: DLE-738-114 Prepared date:09-09-2006 Prepared: Grace Shen

^{*2:}Soldering time \leq 5 seconds.



Technical Data Sheet

7343/Y5C2-AQTB/X/MS

Rank Combination (I_F=20mA)

Rank	Q	R	S	T
Luminous Intensity	3600~4500	4500~5650	5650~7150	7150~9000

^{*}Measurement Uncertainty of Luminous Intensity: ±15%

Unit: :mcd

Rank	1	2	3	4
Forward Voltage	1.8~2.0	2.0~2.2	2.2~2.4	2.4~2.6

^{*}Measurement Uncertainty of Forward Voltage: ±0.1V

Unit:V

Rank	1	2	
Dominant Wavelength	586~590	590~594	

^{*}Measurement Uncertainty of Dominant Wavelength ±1.0nm

Unit:nm

Device Number: DLE-738-114

Everlight Electronics Co., Ltd. http\\:www.everlight.com Rev 1 Page: 4 of 7

Prepared date:09-09 -2006 Prepared : Grace Shen

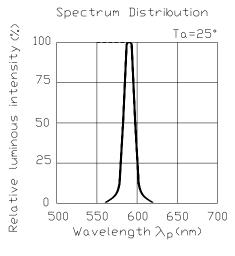
^{*}The quantity ratio of the ranks is decided by EVERLIGHT.

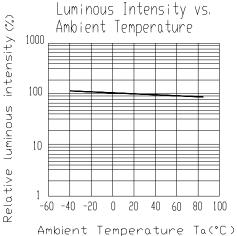


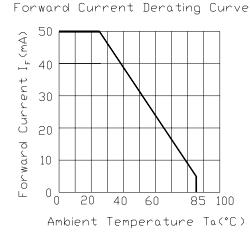
Technical Data Sheet

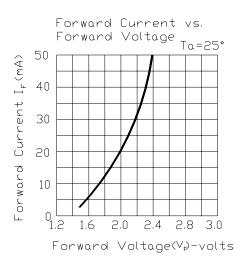
7343/Y5C2-AQTB/X/MS

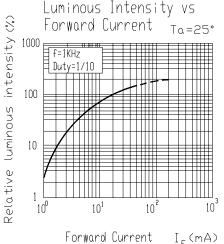
Typical Electro-Optical Characteristics Curves

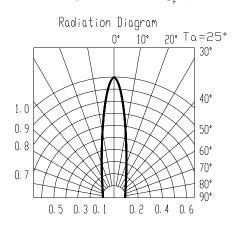












Everlight Electronics Co., Ltd. Device Number: DLE-738-114

http\\:www.everlight.com Prepared date:09-09 -2006 Rev 1

Page: 5 of 7

Prepared: Grace Shen



Technical Data Sheet

7343/Y5C2-AQTB/X/MS

Packing Quantity Specification

1.500PCS/1Bag , 5Bags/1Box

2.10Boxes/1Carton

Label Form Specification

CPN: Customer's Production Number

P/N : Production Number QTY: Packing Quantity

CAT: Ranks of Luminous Intensity and Forward Voltage

HUE: Ranks of Dominant Wavelength

REF: Reference

LOT No: Lot Number

MADE IN TAIWAN: Production Place

Everlight Electronics Co., Ltd. http\\:www.everlight.com Rev 1 Page: 6 of 7

Device Number : DLE-738-114 Prepared date:09-09 -2006 Prepared : Grace Shen



Technical Data Sheet

7343/Y5C2-AQTB/X/MS

Notes

- 1. Above specification may be changed without notice. EVERLIGHT will reserve authority on material change for above specification.
- 2. When using this product, please observe the absolute maximum ratings and the instructions for using outlined in these specification sheets. EVERLIGHT assumes no responsibility for any damage resulting from use of the product which does not comply with the absolute maximum ratings and the instructions included in these specification sheets.
- These specification sheets include materials protected under copyright of EVERLIGHT corporation. Please don't reproduce or cause anyone to reproduce them without EVERLIGHT's consent.

4. Soldering Condition

Careful attention should be paid during soldering. When soldering, leave more then 3mm from solder joint to case, and soldering beyond the base of the tie bar is recommended.

Avoiding applying any stress to the lead frame while the LEDs are at high temperature particularly when soldering.

Recommended soldering conditions:

Hand Soldering		DIP Soldering		
Temp. at tip of iron	400°C Max. (30W Max.)	Preheat temp.	100°C Max. (60 sec Max.)	
Soldering time	3 sec Max.	Bath temp.	265 Max.	
Distance	3mm Min.(From solder joint to case)	Bath time.	5 sec Max.	
		Distance	3mm Min.	

EVERLIGHT ELECTRONICS CO., LTD.

Office: No 25, Lane 76, Sec 3, Chung Yang Rd, Tucheng, Taipei 236, Taiwan, R.O.C Tel: 886-2-2267-2000, 2267-9936

Fax: 886-2267-6244, 2267-6189, 2267-6306

http:\\www.everlight.com

Everlight Electronics Co., Ltd. http\\:www.everlight.com Rev 1 Page: 7 of 7

Device Number: DLE-738-114 Prepared date:09-09-2006 Prepared: Grace Shen